AF 20D

Digital 20-Watt Amplifier AF 20D

Their compact design makes the 20 Watt amplifiers ideal for a decentralised, cable saving installation next to PA loudspeakers and Intercom terminals.

The range of application environments is suitably flexible as well, serving the public address needs in areas from public service facilities (e.g. railway stations) to

AF 20D

Digital 20 watt amplifier with polycarbonate housing for connection to an Intercom Server. Output power 1 x 20 watt at 4 ohm loudspeaker or 2 x 10 watt at 8 ohm loudspeakers.

auditoriums or waiting rooms, and covering the Intercom requirements of noisy industrial facilities, garages, tunnels or office buildings.



Technical Data – Benefits

TECHNICAL DATA

IP rating:		IP 20		
Operating temperature range:–25° C to +55° C (–13° F to 131° F)				
Storage temperature range: -25° C to $+70^{\circ}$ C (-13° F to 158° F)				
Relative Humidit	iy:	up to 95%		
Plug: - Pluggable screw terminals (0,08 mm ² - 1,5mm ²): Intercom Server, power supply, outputs, microphone, inputs, line-output				
- Pluggable screv	w terminals (0,08	mm² - 2,5mm²): loudspeaker		
- Expansion plug for e.g. EB2E2A				
Power supply: (max		20 - 26 VDC V or max. 0.6A at 8 Ω / 10W) ower supply e.g.: PA70W24V		
Intercom Server (only if "emergency operation" is configured) If power supply over Intercom Server is used, an attenuation of up to 18 dB is possible, this is equal to an output power of 0.5 watt. It is only possible to configure the "emergency operation" via CCT 800 for a number of 20 amplifier per Intercom Server.				
Output power:		20 watt (RMS)		
Audio output:	low resistance	e, minimum impedance 4 Ω		
Cabling:		star feed, 2-wires, twisted		
Signalling:	2B + D (2 x 64 kl	Bit/s speech, 16 kBit/s data)		
Microphone inpu	ut: noi	minal level 14 mV at 3.3 k Ω (MIC supply voltage 2.5V)		
Line output:	noi	minal level 0 dB and 0.775V		
Input:		2 input for floating contacts (detection of 5 input states)		
Control input:	0 - 10\	/, for remote volume control		
Output:	relay output (ch	nangeover contact) 30V / 1A 100 000 switch cycles		
Frequency response:		50 Hz to 15 kHz (–3 dB)		
Transmission bandwidth: 16 kHz				
Measurements:		159 x 49 x 78 mm (6.26 x 1.93 x 3.07 inch)		
Weight including	g package:	220 g (0.49 lbs)		

SYSTEM REQUIREMENTS

MINIMUM REQUIREMENTS

GE 800 / GE 300:

- Intercom Server software min. PRO 800 1.3 build 9
- Configuration software min. CCT 800 1.3 build 935
- Subscriber card G8-GED / G3-GED min. firmware 3.3
- NET firmware min. 5.4 build 2
- Backward Compatibility to GE 700 / GE 200:
- GE 700 (min. PRO 5.0) with G7-GED-4 (min. Software 02.2)
- GE 200 (min. PRO 5.0) with G2-GED-4
- Detected as ET 808 therefore they can only be used with the feature scope of an ET 808.
- Firmware download only possible with GE700-UPG

BENEFITS

- 20 W output power
- Class-D amplifier, optimised for high efficiency at low operating temperatures
- Short-circuit and overrange protected
- Line monitoring between amplifier and Intercom Server
- Easy integration in existing Intercom Systems
- 16 kHz audio quality
- Support of Terminal features (e.g.: connection monitoring, function monitoring, DSP- tone)
- Suitable for decentralised on-site use
- Rugged enclosure made from polycarbonate

LINE LENGTH

Intercom Server - amplifier

	Power Supply from Intercom Server		
Cable type	24 V AC	30 V DC	26 V DC
Ethernet cable e.g. Cat. 5 Loop resistance: 190 Ω/km Capacity: 48 nF/km (14.4 nf/1000 ft)	1050 m 3444 ft	950 m 3117 ft	650 m 2133 ft
Telecommunication cable e.g. F-YAY; ø 0.6/0.8mm; AWG: 22/20 Loop resistance: >135/>73 Ω/km Capacity: 100 nF/km (30.5 nf/1000 ft)	950 m 3117 ft	900 m 2953 ft	600 m 1969 ft
External power supply	max. 2800 m 9168 ft		

Amplifier - Loudspeaker

It is recommended to select the line length between amplifier and loudspeaker as short as possible.

cable diameter	line length at loudspeaker impedance		
	4 Ω	8 Ω	
ø 0,5 mm (AWG: 24)	10 m (32.8 ft)	20 m (65.6 ft)	
ø 0,6 mm (AWG: 22)	14 m (45.9 ft)	28 m (91.9 ft)	
ø 0,8 mm (AWG: 20)	24 m (78,7 ft)	48 m (157.5 ft)	
ø 1,0 mm (AWG: 18)	37 m (121.4 ft)	73 m (239.5 ft)	
ø 1,4 mm (AWG: 15)	73 m (239.5 ft)	146 m (479 ft)	
ø 1,8 mm (AWG: 13)	122 m (400 ft)	244 m (800 ft)	

The specified line length correspond to a halving of the performance of the speaker or - 3dB voltage drop.

EXTENT OF SUPPLY

AF 20D

- Amplifier incl. Short Reference
- Wallmount Kit

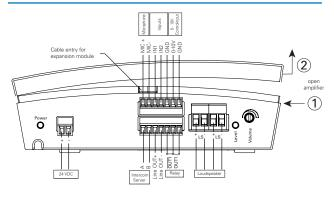
Note: Power supply not in extent of supply.



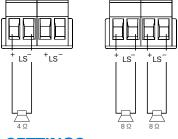
P 2 |

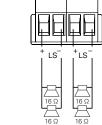
Installation

CONNECTION



Connection loudspeaker:





SETTINGS

The volume control is carried out via the potentiometer "Volume" and via CCT 800 at Subscriber > Audio - Features

LED STATUS INDICATION

LED "Power"

- Permanent green: power supply existent
- Green blinking: Power supply over Intercom Server (A,B)
- Permanent red: short-circuit at the loudspeaker

LED "Level"

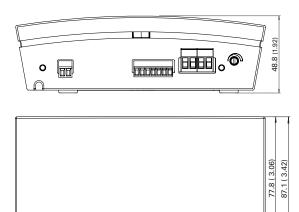
- LED red: too much amplification (Clipping)
- LED green / orange: amplification ok

PRECAUTIONS

- Observe the precautions for handling of electrostatic sensitive devices!
- The amplifier may only be installed by authorised service engineers.

MEASUREMENTS

Measurements in mm (inch), not scale!



MOUNTING

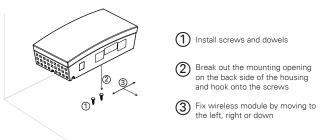
00

It is possible to mount the amplifier in two different ways:

158.5 (6.24)

0000

Wallmount Kit (in extent of supply)



Top Rail Clamp ET 901-HSH35 (not in extent of supply)

With this rail clamp, the housing of the amplifier box can be installed upright or flat to the rail in a vertical or horizontal position.





QUALITY TESTED. RELIABLE. SMART.

COMMEND products are developed and manufactured by Commend International in Salzburg, Austria.

The development and manufacturing processes are certified in accordance with **EN ISO 9001:2008**.

The technical data contained herein has been provided solely for informational purposes and is not legally binding. Subject to change, technical or otherwise. IoIP®, OpenDuplex® and Commend® are trademarks registered by Commend International GmbH. All other brands or product names are trademarks or registered trademarks of the respective owner and have not been specifically earmarked.

A STRONG WORLDWIDE NETWORK

COMMEND is represented the world over by local Commend Partners and helps to improve security and communication with tailored solutions.

www.commend.com

